

# WINDOW/WALL




# Refigerant: R22

Window type units are not only stylish but compact with features, from the wireless remote controller, soft touch Electronic Controls and Gold Fin protection to the outdoor coil. All units are installed easily with most of models coming with slide-out Chassis and air flow can be controlled precisely by the 4-way Air Deflection system.









**Cooling Only R22** 

| W096BC | 9'000   |
|--------|---------|
| W126BC | 12'000  |
| W186BC | 18' 000 |
| W246BC | 24' 000 |

**Heating & Cooling R22** 

| W096BH | 9'000   |
|--------|---------|
| W126BH | 12'000  |
| W186BH | 18' 000 |
| W246BH | 24' 000 |

# SINGLE SPLIT STANDARD WALL MOUNTED TYPE



# Refigerant: R22

This can be easily installed in a small space and has exceptional cooling capacity. Designed for low-noise operation, it ensures a pleasant air conditioned environment. It also has Jet Cool for high level cooling and clean air supply through a Standard air purifying system.





#### **Heating & Cooling R22**

| HSH0964GA0 | 9'000   |
|------------|---------|
| HSH1264GA0 | 12'000  |
| HSH1865GA0 | 18' 000 |
| HSH2665GA0 | 24' 000 |

#### **Cooling Only R22**

| HSC0964DA3 | 9'000   |
|------------|---------|
| HSC1264DA4 | 12'000  |
| HSC1865DA8 | 18' 000 |
| HSC2665DA1 | 24' 000 |

### SINGLE SPLT PLASMA WALL MOUNTED

#### Refigerant: R22



This can be easily installed in a small space, and has exceptional cooling capacity. Designed for low-noise operation, it ensures a pleasant air conditioned environment. It also has Jet Cool for high level cooling and clean air supply through its Plasma air purifying system.



### **Heating & Cooling R22**

| LS-H0964SU4 | 9'000   |
|-------------|---------|
| LS-H1264SU0 | 12'000  |
| LS-H1865SU0 | 18' 000 |
| LS-H2665SU0 | 24' 000 |
| LS-H306DGM3 | 30' 000 |
| LS-H366DGM1 | 36' 000 |



# MIDWALL DC INVERTER


#### Refigerant: R410A







You may have heard the excitement about Inverter technology; LG Inverters are the pinnacle of energy efficiency due to the innovative operation. Rather than using a constant speed compressor, the LG Inverter system uses a variable speed compressor, which means the Cooling or Heating capacity of the AirConditioning can be varied to suit Indoor conditions. This makes the LG Inverter Units more economical & efficient to operate, produce less noise than standard counterparts and contain most superior features on the market. All LG Inverter units have 6 major benefits including premium features like Energy Saving; Power Heating Capacity; Pleasant Feeling; DC Inverter Compressor; Quick Cooling & Heating and Quiet Operation.



| S09AM | 9'000   |
|-------|---------|
| S12AM | 12'000  |
| S18AW | 18' 000 |
| S24AW | 24' 000 |





#### Refigerant: R410A



You may have heard the excitement about Inverter technology; LG Inverters are the pinnacle of energy efficiency due to the innovative operation. Rather than using a constant speed compressor, the LG Inverter system uses a variable speed compressor, which means the Cooling or Heating capacity of the AirConditioning can be varied to suit Indoor conditions. This makes the LG Inverter Units more economical & efficient to operate, produce less noise than standard counterparts and contain most superior features on the market. All LG Inverter units have 6 major benefits including premium features like Energy Saving; Power Heating Capacity; Pleasant Feeling; DC Inverter Compressor; Quick Cooling & Heating and Quiet Operation.











#### **Heating & Cooling**

C09AW (Mirror) 9'000 C12AW (Mirror) 12'000 C18AW (Mirror) 18' 000 C24AW (Mirror) 24' 000

# ARTCOOL GALLARY & MIRROR

#### Refigerant: R22

If you are lookin for an AirConditioning Unit that is different from the rest, choose and ArtCool AirConditioner. Finally, an AirConditioning Unit that looks stylish, innovative and attractive. Every feature has been added to the refined ArtCool Series, including the Plasma Air Purifying System, Gold Fin, Plasma Heat Exchanger as well as Auto Clean & Jet Cool. It is suited for smaller rooms like bedrooms & offices. The ArtCool Gallery & Mirror is a welcome addition to conventionally styled Air Conditioners.









#### **Heating & Cooling**

LS-H096ZRL5 9'000 LS-H126URM5 12'000 LS-H1868RM0 18' 000 LS-H2468RM0 24' 000



# **HYDE-AWAY TYPE**



floor level air conditioning for many individual rooms or large areas, like restaurants, concert halls and hotels. Installation is not restricted by lighting fixtures or the building layout and interior renovation is made easy by installing ventilation diffusers

# **Heating & Cooling**



| TBNH096TSG0        | 9'000    |
|--------------------|----------|
| TBNH126TSG0        | 12'000   |
| TB-H186HSS0        | 18' 000  |
| TB-H246HSS0        | 24' 000  |
| TB-H306GSS0        | 30' 000  |
| TB-H366GSS0        | 36' 000  |
| TB-H368GSS0        | 36' 000  |
| TB-H428GSS0        | 42' 000  |
| <b>TB-H488RSS0</b> | 48' 000  |
| TB-H608RSS0        | 60' 000  |
| TB-H72088T0        | 72' 000  |
| TB-H96088T0        | 100' 000 |
|                    |          |

# **CEILING CASSETTE**



### Refigerant: R22

The LG Ceiling Cassette model is primarily used in commercial environments, like restaurants, hotels, offices and meeting rooms. The model series has a compact design and is equipped with many special features. It has four louvers to circulate air in all directions, providing even large areas with an evenly conditioned atmosphere.



#### **Heating & Cooling**

| LT-C1260BA  | 12' 000 |
|-------------|---------|
| LT-H186ELF1 | 18' 000 |
| LT-H246HLF1 | 24' 000 |
| LT-H286HLF1 | 28' 000 |
| LT-H368DLF1 | 36' 000 |
| LT-H488DLF1 | 48' 000 |
| LT-H548DLF1 | 54' 000 |
|             |         |

# **UNDER CEILING**

(Cooling & Heating)

Depending on space availability, this model can be installed either on the ceiling or standing on the floor. The vertical flow direction of the cool air can be controlled by remote control and the low-noise design



ensures a quiet and comfortably cool atmosphere.







### **Heating & Cooling**


| LV-B1864BL  | 19' 000 |
|-------------|---------|
| LV-H246BLA0 | 24' 000 |
| LV-H368KLB0 | 36' 000 |
| LV-H488LLB0 | 47' 000 |
| LV-H608LLB0 | 52' 000 |



# SINGLE PACKAGE (ROOFTOP)

# Refigerant: R22

Hidden in the ceiling, this model is designed for buildings that require floor level air conditioning for many individual rooms or large areas, like restaurants, concert halls and hotels. Installation is not restricted by lighting fixtures or the building layout and interior renovation is made easy by installing ventilation diffusers.





| TK-C0368HA0 | 36'000  |
|-------------|---|
| TK-C0488HA0 | 48'000  |
| TK-C0608HA0 | 58'344  |
| TK-C0908H00 | 95'500  |
| TK-C1208H00 | 112'000   |
| TK-C1508H00 | 142'000   |
| GK-C1808C00 | 175'000   |
| GK-C2108C00 | 197'000   |
| GK-C2408C00 | 238'900   |
| GK-C3008C00 | 280'400   |
| GK-C3608H00 | 360'000   |
|             | TK-C0488HA0 TK-C0608HA0 TK-C0908H00 TK-C1208H00 TK-C1508H00 GK-C1808C00 GK-C2108C00 GK-C2408C00 GK-C3008C00 |

# **DUCTED SPLIT**

## Refigerant: R22

Economical and user-friendly model, designed for medium-sized houses and shops. Features include a number of operation modes, auto restart and a washable anti-bacterial filter. Internal pressure relief valve provides high pressure protection for compressor.







# **Heating & Cooling**

| TN-C0608SA0 | 58' 700  |
|-------------|----------|
| TN-C0908T00 | 81' 200  |
| TN-C1208T00 | 112' 100 |
| TN-C1508T00 | 133' 500 |
| TN-C1808T00 | 180'000  |
| TN-C2408T00 | 224' 000 |

# **FLOOR STANDING**

12,000 Bto N

60,000 Btr/fir

### Refigerant: R22

This is a floor-type model that blends in perfectly with the surrounding décor. LG Air Conditioners guarantee a clean and fresh environment with their outstanding cooling performance and air purification features.

15,000 Bruite

18,000 - 24, 000 Bar0s







# Heating & Cooling

| LP-H306R20  | 28' 000 |
|-------------|---------|
| TPNH488TLA1 | 44' 000 |
| TPNH808FLA0 | 71' 400 |



